

AMR systems Communication technologies used by AEM

Piața General Gheorghe Domășnean nr.5 300693 Timișoara, România mailsales@aem.ro **T:**+40-256-222200 **F:**+40-256-490928



Types of AMR systems

For three phased, industrial consumers

• Argus 3: meters are read via GSM/GPRS

For residential consumers and small businesses:

- Argus TS2: uses Turtle TS2 as a communication protocol
- Argus PLC: can read meters via current loop, band A PLC or RF



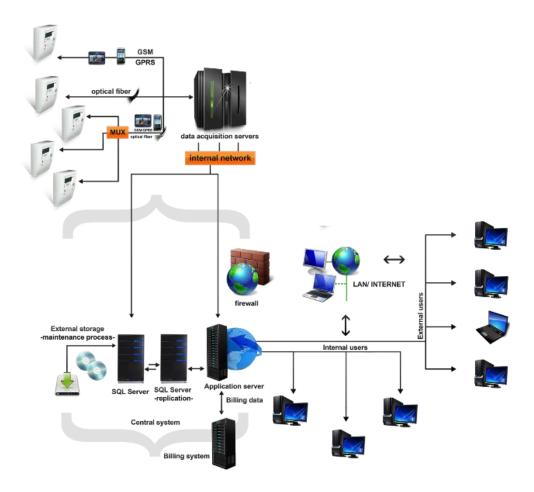


ARGUS 3



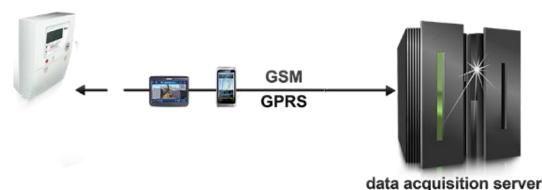


ARGUS 3





- GSM and GPRS
 - Bidirectional communication channel, with very good coverage.
 - Advantages:
 - Mature technology, requires no cabling costs.
 - In the case of GPRS, all meters and DCs are connected in a private network (VPN), increasing overall security.
 - Disadvantages:
 - Requires a monthly subscription with a GSM carrier
 - Cost is relatively high, especially for GSM



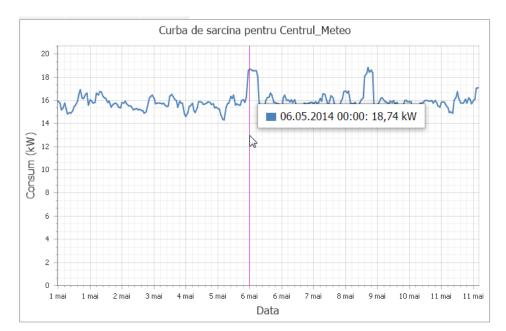




- The system can be easily adapted to customer requirements
- Allows collecting data from a large amount of meters, both automatically, based on a preconfigured schedule, as well as manually, at the request of a system operator
- Offers centralized storage and communication: all data is stored in a central database (Microsoft SQL Server type)
- The system is interoperable and scalable, capable of collecting data from different types of meters
- Offers data exchange with different billing systems, based on customer requirements



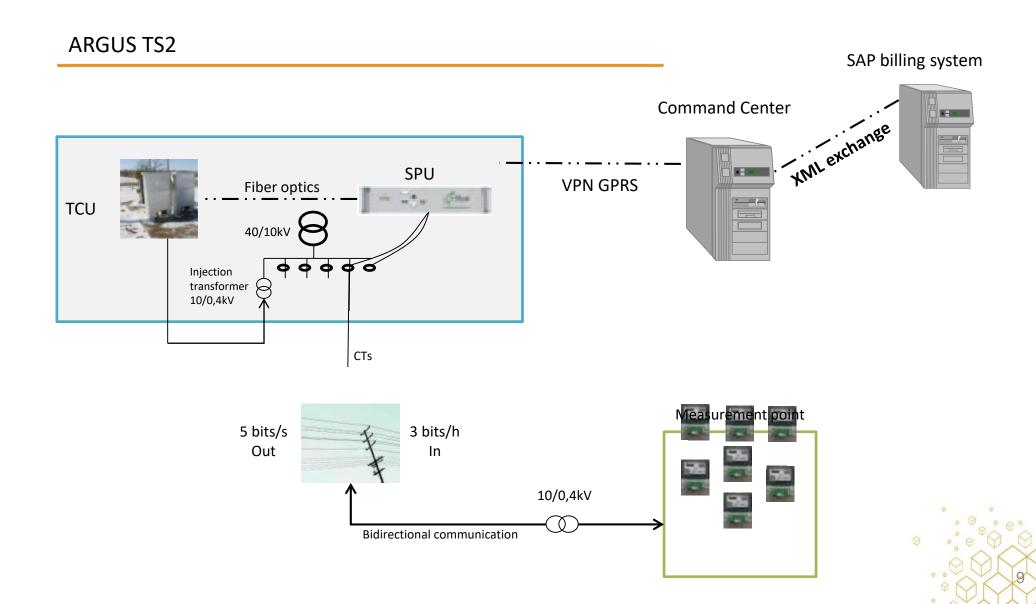
- Data in the system can be aggregated and presented in the form of configurable reports:
 - Balances
 - Reports with indexes
 - Event and power outage reports
 - Load and voltage profile reports
- The system allows the automatic sending of reports via email





ARGUS TS2 AMR SYSTEM FOR RESIDENTIAL CONSUMERS – TURTLE TS2







- Turtle TS2 (PLC)
 - Communicates over great distances using power lines, including through LV to MV transformers ideal for rural areas
 - Uses low frequencies for increased reliability
 - Working frequency spectrum is between the 17th and 19th mains harmonics, where noise is lower
 - Uses FDMA technology (Frequency Division Multiple Access), allowing all endpoints to communicate at the same time
 - Communication is bidirectional
 - Synchronized data transfer. Readings are performed at 00:00 for every meter, or on demand





- Turtle TS2 (PLC)
 - Advantages
 - Uses the existing infrastructure as a communication channel
 - Data can go through the LV to MV transformer; the data concentrator is located in the MV transformer substation
 - Low sensitivity to noises in the mains line
 - Does not require repeaters
 - Disadvantages
 - Low transmission speed; the load profile does not contain a lot of data (in general, only the active energy is sent)



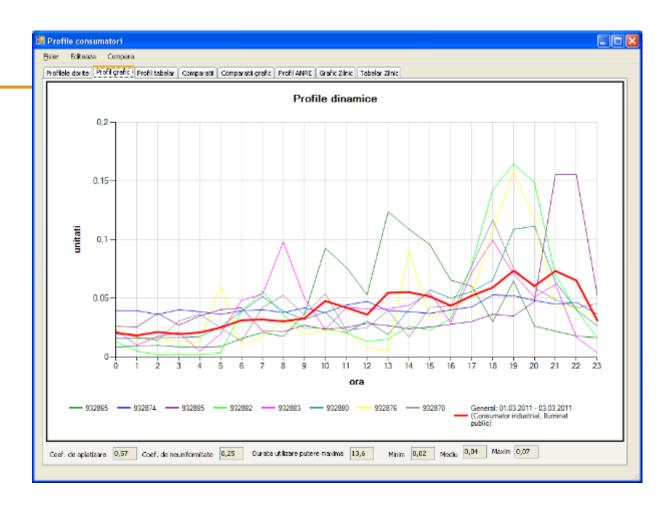


- Automatic Data collecting from a large number of meters based on a predefined schedule.
- Data is stored in a central Microsoft SQL Server database
- Customers can be disconnected and reconnected using Command Center
- Endpoint firmware can be upgraded remotely
- Billing information can be exported to SAP automatically
- The system allows generating short, medium, or long term forecast based on collected values.
- Several reports can be generated based on the collected data:
 - Index reports
 - Events reports
 - Load profiles
 - Balances



Argus

Graphical comparison between customer average load profiles and the dynamic load profile of their chosen consumer type



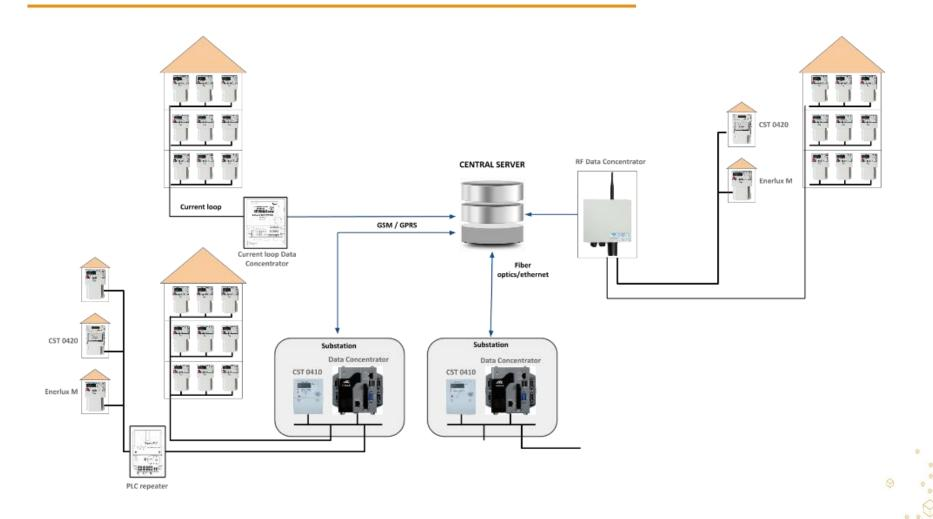




ARGUS PLC

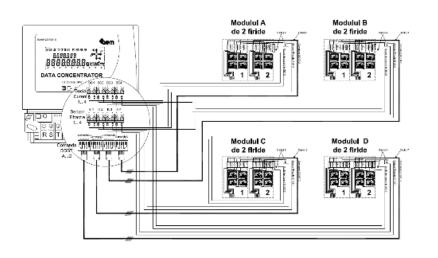


System architecture





- Current loop:
 - Advantages:
 - Extremely low sensitivity to noise
 - Disadvantages:
 - The maximum distance between a meter and its DC is limited
 - A DC can only have up to 32 meters allocated to it
 - High initial cabling costs

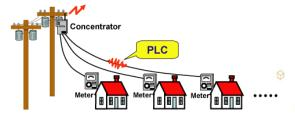






• Band A PLC

- Communication of the PLC modem is CENELEC EN 50065-1, band A (reserved for the power distributor)
- Advantages
 - Uses the existing infrastructure as a communication backbone
 - Requires no additional cabling or communication costs
 - Balances are easy to do because of the DCs mounted in the MV to LV transformer stations
- Disadvantages
 - Old electronic equipment can introduce a ot of noise in the network
 - Large distances between PLC modems can lead to the need for repeaters





• RF 868 MHz

- Mesh radio, with self-configuration and automatic routing
- Advantages
 - No cabling or communication costs
 - A single Data Concentrator can handle a large number of meters (up to 4000 meters)
 - High communication speeds (over 50 kb/s)
- Disadvantages
 - Radio communication is susceptible to interference



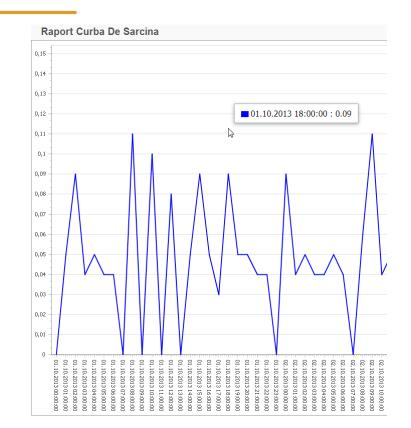


- System suited for residential consumers and small businesses in direct connection
- PLC communication is used between the meter and the DC
- Allows connecting/disconnecting users remotely
- The following data is read:
 - Self readings (billing data)
 - Load profiles
 - Instantaneous values
 - Instrumentation values (voltages, currents, power factors)
 - Events
- Allows acquisition of data from balance meters





- The following reports can be generated:
 - Synthetic and analitic balance reports
 - Consumption analysis
 - Connection/disconnection history
 - Commands history
 - Load profile reports
 - Instrumentation values reports
 - System events
 - Integrated meters
 - Graphical meter localization
- All reports can be saved as Excel or PDF files





CONCLUSIONS





Conclusions

Argus AMR systems offer:

- Bidirectional communication between the system operators and the equipment system
- Automated meter reading based on a predefined schedule
- Consumer Remote disconnection/reconnection
- Load profile reading and storing
- Tampering detection: open lid, magnetic field detection
- Events reading: power outages, low battery





Conclusions

Argus AMR systems offer:

- Balance reports
- Various communication technologies using secured communication channels
- Data storage in meters, communication interfaces, DCs and the central system for adequate periods of time
- Clock synchronization for both meters and communication interfaces and DCs
- Remote firmware updates for DCs and communication interfaces



THANK YOU

